# TRANSITIONAL HOUSING

F U R N I T U R E



## TRANSITIONAL HOUSING

F U R N I T U R E

Norix® offers transitional housing furniture specifically designed and engineered to withstand the rigorous demands of a constant-use, safe haven environment.

Our complete line of transitional shelter dorm furniture includes rescue mission furniture, group home furniture, dorm furniture, seating and tables—all proven to be ideal for shelter facilities.

### **TABLE OF CONTENTS**

3 Seating

17 Kids Furniture

20 Tables

25 Mattresses

27 Bedroom Furniture

34 Mirrors

## ENGINEERED TO ENDURE®





The Vesta™ seating line excels in transitional environments due to its robust and minimalist design. The sweeping form fully contacts the floor removing contraband concealment areas and ligature points. Modern style, combined with carefully studied color options, can help elevate any space.

#### Statement of Line



**GUEST ARMLESS** 



GUEST ARMLESS UPHOLSTERED



**GUEST ARM** 



GUEST ARM UPHOLSTERED



LOUNGE ARMLESS



LOUNGE ARMLESS UPHOLSTERED



LOUNGE ARM



LOUNGE ARM UPHOLSTERED



#### **Options**

Arm and Armless Optional Upholstery Bolt-Down Plate Ballasting CAL TB 133 upholstery available



INFECTION CONTROL



ANTI-LIGATURE



BLEACH CLEANABLE



EXTREME DURABILITY

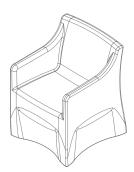


GREENGUARD GOLD

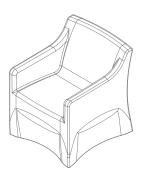


HEALTHIER HOSPITALS









Vesta's attractive residential appearance is an appropriate complement to any interior environment.

Vesta<sup>™</sup> is available in several colors and hundreds of upholstery options.

Cushioning is stitched and attached with hidden staples and secure hardware to assist in keeping products safe and tamper-resistant.



#### Molded Seat Colors



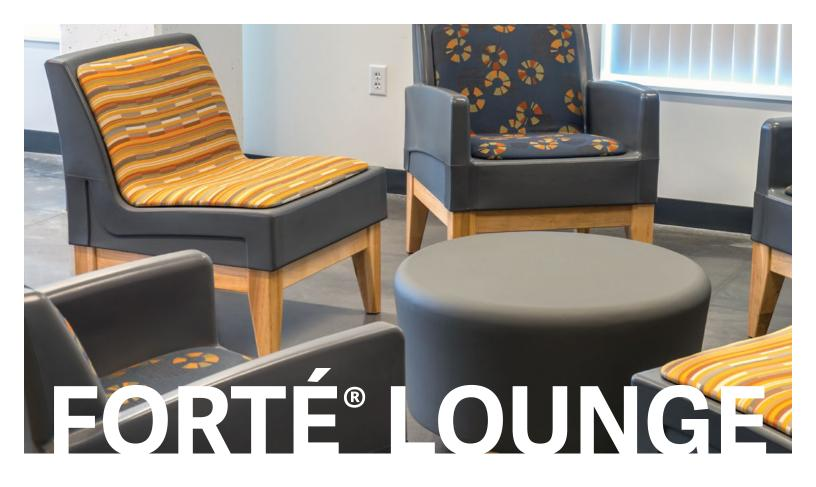














Forté° is the designer series of furniture that is fashioned for comfort, flexibility and durability. With a variety of colors to choose from and an upholstery option for seating, this series is perfect for shelters and includes a lounge chair and guest chair that come with or without arms. These products are engineered and proven suitable for daily use in demanding environments.

#### Statement of Line



ARMLESS CHAIR WOOD LEGS



ARMLESS CHAIR STEEL BASE



ARMLESS CHAIR MOLDED BASE



ARM CHAIR WOOD LEGS



ARM CHAIR STEEL BASE



ARM CHAIR MOLDED BASE



#### **Options**

Arm and Armless Optional Upholstery Ganging Kit
Bolt-Down (Steel & Wood Bases)
Ballasting (Molded Base)
CAL TB 133 upholstery available





EXTREME DURABILITY


CONCEALED STAPLES

GREENGUARD GOLD

HEALTHIER HOSPITALS



Wood Legs



Molded Base



Steel Base



#### Molded Seat Colors



Sea Spray









Wood Legs

Lagoon





Walnut

Molded Base

Graphite









A line of unique furniture that combines superior durability, comfort and style that includes chair, bench and wedge options for flexible, modular seating arrangements. Hondo Nuevo° is specially designed for facilities where robust products are a must.

#### Statement of Line



30" ARM CHAIR



30" ARMLESS CHAIR



24" ARMLESS CHAIR



RIGHT ARM CHAIR



LEFT ARM CHAIR



SEAT WEDGE



HIGH BACK CHAIR



BENCH WEDGE



BENCH



FOOT STOOL



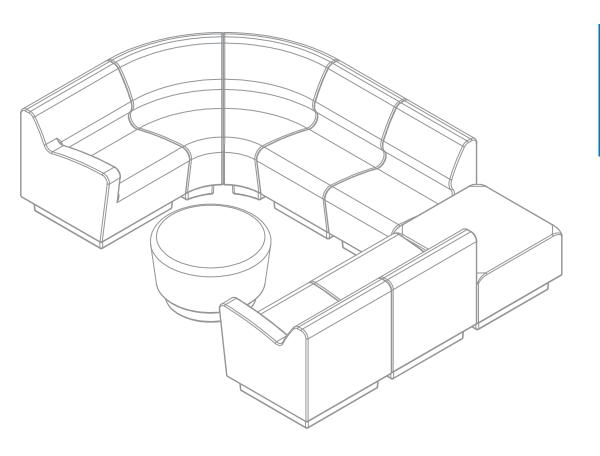
CUBE



OTTOMAN



STOOL



**Options** 

Bolt-Down Ganging Kit Locking Ganging Kit



TAMPER RESISTANT

BLEACH CLEANABLE

EXTREME DURABILITY

ROUNDED EDGES

GREENGUARD GOLD

Smooth, exterior surface is impervious to fluids and highly puncture resistant, yet easy to sanitize.

Fabricated drip edge allows moisture to run off the chair and not into the base.

Endless configurations for a flexible design.

Customize your look with three unique base options.

Choose from 5 durable seat colors.



#### Seat Colors



Wild Berry







#### Molded Wood Grain Legs





Molded Base



Steel Base



Metallic Silver

## **HARMONY™ SERIES**



The Harmony™ Series blends form and function to deliver the unique combination of exceptional durability and a residential look for facilities that need humanizing products for their challenging environments. Limited lifetime warranty for structural integrity. In spite of that rugged interior, the Harmony™ Series is elegant, versatile and aesthetically pleasing.

TAMPER RESISTANT



**HEALTHIER HOSPITALS** 



**EXTREME DURABILITY** 

**CONCEALED STAPLES** 



GREENGUARD GOLD

Statement of Line



ARM CHAIR SQUARE BACK



ARM CHAIR **ROUND BACK** 



**LOVE SEAT SQUARE BACK** 



**LOVE SEAT ROUND BACK** 



**BARIATRIC** CHAIR



SOFA **SQUARE BACK** 



SOFA **ROUND BACK** 



**ARMLESS** CHAIR



HIGH BACK CHAIR



2 SEAT BENCH



3 SEAT BENCH



COFFEE TABLE



**END TABLE** 

Arm Cap/Feet



Table Top Laminate



Asian Sun Maple



Wild Cherry



Table Base







Options

Round or Square Back Full or Short Apron Clean Out or Standard Fit Open or Closed Bottom CAL TB 133 Upholstery





Element<sup>™</sup> is a designer-friendly series of lounge furniture that provides facilities with reliable performance. Mix and match the Element<sup>™</sup> Lounge Chair, Love Seat and Sofa throughout your facility depending upon the needs of spaces.

 $\bigcirc$ 

TAMPER RESISTANT

 $\bigcirc$ 

HEALTHIER HOSPITALS



EXTREME DURABILITY

CONCEALED STAPLES



GREENGUARD GOLD

Statement of Line



**LOUNGE CHAIR** 



**LOVE SEAT** 




SOFA

Arm Cap/Feet



Options

CAL TB 133 Upholstery





RockSmart® is a contemporary rocking chair designed from the ground up for soothing comfort, exceptional durability and aesthetic appeal Its signature one-piece shape is sculpted from rotationally-molded polyethylene for a calming, safe and comfortable rock.





BLEACH CLEANABLE

INFECTION CONTROL



EXTREME DURABILITY

O/II E NOOKII VO

GREENGUARD GOLD



#### Colors



Sea Spray









Options

Heavier Weight





The classic look of Toro blends into a multitude of environments to help create a warm and rich ambiance, complete with easy to sanitize surfaces and sturdy construction. Toro owes its unique durability characteristics to TruGrain™. TruGrain™ polymer mimics the warm traditional look of natural wood without the typical drawbacks such as chipping, deterioration, delamination, and it has the ability to withstand hospital-grade cleaners.

- **TAMPER RESISTANT**
- NON-REMOVABLE GLIDES
- **REPLACEABLE CUSHIONS**
- GREENGUARD GOLD
- **TRUGRAIN™ TECHNOLOGY**
- HEALTHIER HOSPITALS

Colors





#### Options

Ganging Kit Bolt-Down Kit Ballasting CAL TB 133 upholstery



WINK<sup>TM</sup> SERIES

Modern, colorful, and comfortable, Wink™ has it all. Wink™ will brighten up spaces with its vibrant design and limitless upholstery options. Its playful and curvy construction helps to bring fun to common areas. The one-piece rotationally molded polyethylene frame is impervious to fluids and incredibly impact resistant.



INFECTION CONTROL



**EXTREME DURABILITY** 



**HEALTHIER HOSPITALS** 



NON-REMOVABLE GLIDES



**BLEACH CLEANABLE** 



GREENGUARD GOLD



Colors





Sea Spray









#### Options

Ganging Kit Bolt-Down Kit Ballasting CAL TB 133 upholstery

**TOUGHCARE®** 

The Toughcare® Series chairs are designed and engineered for critical environments and high traffic areas. These chairs are rotationally-molded in one-piece and use high-impact polyethylene with UV stabilizers to reduce fading. Toughcare® seating products can be ganged together, bolted-down or ballasted for added security.



INFECTION CONTROL



**EXTREME DURABILITY** 



**HEALTHIER HOSPITALS** 



TAMPER RESISTANT



**BLEACH CLEANABLE** 



GREENGUARD GOLD

#### Statement of Line



ULTRA-MAX ARMLESS



ULTRA-MAX ARM



SLAMMER STOOL



SLAMMER STOOL WITH BACK

#### Seat Colors



Sea Spray









#### Options

Ganging Kit\*
Bolt-Down Kit\*
Ballasting\*
\*Ultra-Max Arm and
Armless Chairs only





Mix-Up™ is a furniture line from Norix that allows you to use five different-shaped products to produce endless configurations. This diverse series is perfect for lobbies and any other areas where playful, attractive and durable furniture is applicable. Endless upholstery options and two base colors allow facilities to pick an aesthetic that perfectly matches their environment. Choose products that are round, square, wedge and rectangle. Then ... well ... mix them up!

 $\bigcirc$ 

ANTI-LIGATURE

**(V)** 

HEALTHIER HOSPITALS



TAMPER RESISTANT



GREENGUARD GOLD



CONCEALED STAPLES

#### Statement of Line



ROUND



LARGE ROUND



WEDGE



RECTANGLE



SQUARE

#### Molded Base Colors





#### Options

Ballasting CAL TB 133 Upholstery

## INTEGRA

Integra chairs are specifically designed for intensive use applications, yet comfortable and lightweight. They're molded as one-piece so you don't have to worry about assembled components coming loose. They're stackable and they pass the rigid California Technical Bulletin 133 Flammability Test.





INFECTION CONTROL



**BLEACH CLEANABLE** 



**HEALTHIER HOSPITALS** 



TAMPER RESISTANT



EXTREME DURABILITY



GREENGUARD GOLD

















Options

3 Wheel Dolly

## **PROGRESS**

Progress is a passive ergonomic stackable chair. With a living hinge molded into the backrest, Progress is designed to supply a high level of back comfort in both upright and relaxed sitting positions. With or without upholstery, the Progress chair looks good in any environment. Pick from many different fabric grades to go with black legs and you have an attractive combination to accent any space.



EXTREME DURABILITY



GREENGUARD GOLD



**HEALTHIER HOSPITALS** 

Seat Colors



Wild Berry







#### Options

CAL TB 133 upholstery



## **AFFINITY**

Affinity combines a metallic silver frame with hundreds of seat and back options. Available with or without arms, and optional upholstered or wood back, the chair makes a great companion to the broad assortment of Norix® tables. Contrasting fabrics are available for an even more dynamic look. The elegant appearance of Affinity lends itself extremely well to lobbies, recreational spaces, and dining areas.





**CONCEALED STAPLES** 



FLOOR PROTECTION



**HEALTHIER HOSPITALS** 



TAMPER RESISTANT



STEEL FRAME



GREENGUARD GOLD



#### Wood Back









Metallic Silver

Frame

#### Options

Arm or Armless Wood or Upholstered Back CAL TB 133 upholstery

## **GIBRALTAR®**

At last, a collection of in-line seating that delivers intensive-use security and durability in a sleek, contemporary design. Gibraltar is designed to survive the rigors of continuous use - and look great doing it.



INFECTION CONTROL



**BLEACH CLEANABLE** 



**GREENGUARD GOLD** 



EXTREME DURABILITY





**HEALTHIER HOSPITALS** 





Sea Spray













#### Frame





#### Options

End or Divider Arms 1, 2, 3 or 4 Seats Leveler Glides Bolt-Down





A kids furniture product from Norix, A-Maze<sup>™</sup>, is a oneseat wonder due to the endless configurations that can be created. Its four colors, secure construction and playful shape make this perfect for play areas or any other place where children may gather. This light-weight product can be moved and reconfigured as needed and is applicable to high-traffic and constant-use areas.

INFECTION CONTROL

EXTREMELY DURABLE

ROUNDED EDGES

HEALTHIER HOSPITALS

BLEACH CLEANABLE



GREENGUARD GOLD






















The Elle Series Chair and Table is a fairy-tale take on kids furniture for facilities looking for a seating solution that is fun and safe for use by children. Both Elle products are available in four colors and are highly durable.

(V) INFECTION CONTROL

EXTREMELY DURABLE

ROUNDED EDGES

HEALTHIER HOSPITALS

**S** BLEACH CLEANABLE

GREENGUARD GOLD




















Oh Hex! No, we aren't commanding you to put a spell on it. The name Hex-It actually is derived from the hexagonal shape of this kids seating and table solution from Norix°. This multi-function marvel allows you to flip the product on one side and use it as a stool. Flip it on its other side and you have a table. It's an ideal kids seating solution with a fun shape that's ready to be configured to your space.

INFECTION CONTROL

Ø E

EXTREMELY DURABLE

ROUNDED EDGES

 $\bigcirc$ 

HEALTHIER HOSPITALS

BLEACH CLEANABLE

 $\bigcirc$ 

GREENGUARD GOLD



Colors















Freestanding occasional tables can be optionally ganged with lounge seating for intermediate or end tables. Choose one of three base options - wood, steel or molded polymer and pair with your choice of molded polymer or laminate top with permanently affixed urethane edge. All tops come with embedded T-nuts for a secure steel-to-steel connection.

**ROUNDED EDGES** 

HIGHLY CLEANABLE

TAMPER RESISTANT

**HEALTHIER HOSPITALS** 

EXTREME DURABILITY

GREENGUARD GOLD

#### Base Options



Molded Plinth





#### Wood Legs







#### Molded Base





#### Steel Base



Ballasting\* \*Molded Base Only

Options

#### Molded Top Colors













#### Laminate Tops



Maple





Wild Cherry





Titanium Montana Walnut Evolve





Molded cylindrical hour glass base pairs with Forté® Guest and Vesta<sup>™</sup> chairs. Available as a one-piece polymer table or with optional laminated top options. Engineered and proven suitable for daily use in transitional environments.

















HIGHLY CLEANABLE

GREENGUARD GOLD



#### Laminate Tops



Maple

Kensington



Wild Cherry

Montana

Walnut

Titanium

Evolve



Game Top

Base Color

Graphite



Options Ballasting





If your environment demands a more robust solution for cluster seating, your search is over. The Oasis® Series is designed and engineered specifically for dining halls and is perfect for situations where users need more back support than traditional stools provide.

**General Dimensions** 

30"x48"

30"x72"

TAMPER RESISTANT

**BLEACH CLEANABLE** 

INFECTION CONTROL

**HEALTHIER HOSPITALS** 

**EXTREME DURABILITY** 

GREENGUARD GOLD

#### Seat Colors







Sea Spray



Wild Berry

River Rock



Pine Cone



Graphite

#### Top Finishes



Kensington Maple



Asian Sun



Wild Cherry



Walnut

Titanium

Evolve



Titanium Evolve

Game Top



Stainless Steel Inlay

#### Frame Colors



Black

ADA Glides Bolt-Down

Fixed Seats Swivel Seats

Options

## X-BASE

**General Dimensions** 

Years ago, we were challenged to design a table that defined each person's space. Our answer was the popular, rugged X-Base Table with its unique "X" base design. Today, the X-Base Table is used in a variety of facilities all across the country.



SECURE MOLDED EDGE



STEEL-TO-STEEL CONNECTION



GREENGUARD GOLD



**ROUNDED EDGES** 



**EXTREME DURABILITY** 



#### Laminate Tops



Maple



Asian Sun



Wild Cherry



Titanium

Evolve

Titanium Evolve

Game Top

Base Color



## **JUPITER**

Sometimes you want a table that is easy to move around. Other times you'd like that table to stay in one place, but you don't want to bolt it to the floor. Enter the Norix® Jupiter Table! Jupiter is designed to be weighted on site to maintain space flexibility and allow for efficient floor maintenance as the needs of an environment change.



TAMPER RESISTANT



**ROUNDED EDGES** 



HIGHLY CLEANABLE



EXTREME DURABILITY



BALLASTABLE



GREENGUARD GOLD

#### Laminate Tops



Asian Sun







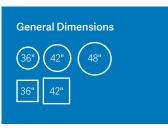
Evolve



Game Top

Base Color Black

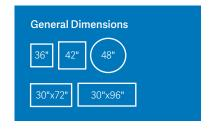
Options Ballasting



23

## **LEG STYLE**

When you start with 4" diameter 14 gauge tubular steel legs fully welded to 1/4" steel mounting plates, you end up with an incredibly strong, stable and durable table. The legs are joined to the top using tamper-resistant screws connected to embedded T-nuts, for a secure steel-to-steel connection. Optional 2 1/2" legs provide an attractive residential alternative. Legs are solid as a rock. The Leg Style Table won't wobble or tip. Lean on it with all your weight. That's peace of mind.







SECURE MOLDED EDGE



**HEALTHIER HOSPITALS** 







**GREENGUARD GOLD** 

#### Laminate Tops

Maple



Asian Sun





Walnut









**Options** 

2" or 4" Legs Bolt-Down Configuration

## **MULTI-PURPOSE**

Most commercial tables are put together with easily removed screws, nuts, bolts, screw-out glides and snap-on parts. Norix created the Multi-Purpose Series of tables specifically to avoid those attributes so you don't have to think about your table breaking down.



TAMPER RESISTANT



STEEL-TO-STEEL CONNECTION



HIGHLY CLEANABLE



GREENGUARD GOLD



**HEALTHIER HOSPITALS** 







Asian Sun





Walnut



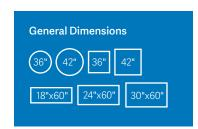
Evolve



Game Top







## **MATTRESSES**

Remedy and Transitions Series mattresses feature 100% sealed seams that are radio frequency welded and guaranteed not to break – for enhanced hygiene, security and durability.








This durable, transitional mattress has the Comfort Shield® innovation, including a polyurethane-coated, fire-retardant cover with a radio-frequency welded sealed seam that is guaranteed not to break.











The Remedy Silver Secure Sealed Seam Mattress includes the same protections as Remedy Norix Blue Mattress, but also comes with a rip-stop scrim that prevents tearing and provides additional protection against bodily fluids, blood borne pathogens, bed bugs and puncture attempts.







REMEDY BLACK MAX



The Remedy Black Max mattress is engineered with advanced security made for the most demanding environments. The extremely durable, three-ply polyurethane-coated cover features a reinforced rip-stop scrim for enhanced hygiene, security and durability.










#### **TRANSITIONS** NORIX BLUE



Norix's best value dorm-sized mattress. Made especially for transitional environments. Densified fiber core with no inner springs. Separate or integrated pillow options. Breathable vent system repels oil, water, and bodily fluids. Polyurethane coated cover with welded seams for enhanced hygiene and durability.







#### **TRANSITIONS SILVER** SECURE



The Transitions Silver Secure Sealed Seam Mattress includes the same protections as Transitions Norix Blue Mattress, but also comes with a rip-stop scrim that prevents tearing and provides additional protection against bodily fluids, blood borne pathogens, bed bugs and puncture attempts.







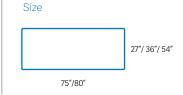
### 'NAVY



Sewn seam mattresses with antimicrobial nylon cover and anticrevice inverted seam. Available in two grade levels: economy Foam Core construction, and a Dual Comfort Foam Encased Innerspring construction. Comfort Shield Sewn Seam Mattresses carry a 3 year limited warranty, and comply with current flammability test standards.











Looking for residential furniture that can endure years of intensive-use in your facility's environment? The Titan® Series from Norix® – a complete line of steel case goods that combines functional versatility with the extreme durability of all-steel construction. There's no substitute for the strength, safety and durability of steel furniture, and Titan® has emerged as the product of choice in transitional housing across the country.

#### Statement of Line



PANEL BASE BED



PANEL BASE BUNKABLE BED



PANEL BASE BUNK BED



FRAME STYLE BUNKABLE BED



FRAME STYLE LOFT BED



FRAME STYLE BUNK BED



LIFT DECK BED



BUNKABLE LIFT



FAMILY BED



NIGHTSTAND



2 DRAWER CHEST



3 DRAWER CHEST



5 DRAWER CHEST



DRAWER LOCKER



DESK CARREL



PEDESTAL DESK



TABLE DESK



SINGLE WARDROBE



DOUBLE WARDROBE



#### **Options**

Varies by product. See specification sheet for details.



TAMPER RESISTANT

STEEL CONSTRUCTION

SECURE, DURABLE DRAWERS

**BED BUG RESISTANT** 

GREENGUARD GOLD

Titan° was designed to perform in the most challenging environments.

Titan° is an ideal choice to replace problem wooden furniture. Titan° products are heavy and heavy duty.

You don't have to worry that they'll be broken through intensive-use.

Steel stands the test of time, and provides the best value option. Titan delivers worry-free performance.



#### Steel Colors



#### Laminate



#### Optional Steel Colors \*Minimums Apply





















Shelters have come to trust Protégé™ as a durable solution for transitional housing bedroom furniture.

Protégé<sup>™</sup> by Norix<sup>®</sup> provides reliable all-steel construction and a space-saving, attractive design. Combined with storage units, Protégé<sup>™</sup> is an all-encompassing solution for dorms at a value price point.

#### Statement of Line



**BUNKABLE BED** 



**DOUBLE BUNK BED** 



**NIGHTSTAND** 



UNDER BED STORAGE



LOCKER



#### **Options**

Varies by product. See specification sheet for details.







Norix's Protégé<sup>™</sup> series – a value driven series of products designed for constant use in environments that historically have been institutional in nature.

Protégé<sup>™</sup> furniture offers an all steel construction that delivers reliable performance and outstanding value.

The design and engineering is ideal for transitional housing and dormitory needs.







Ebony

Laminate







The Safehouse® Series combines safety and durability — in a homelike all-wood collection. After research and consultation with behavioral healthcare professionals, Norix® designed the Safehouse® collection to provide a warm, yet secure haven for residents — with client safety as the primary consideration. With built-in safety features like sloped tops, rounded edges and SafeJoint™ concealed joinery, Safehouse® offers practitioners peace of mind, plus the therapeutic appeal of real wood.

#### Statement of Line













PLATFORM BED

CAPTAIN BED

NIGHTSTAND

3 SHELF CHEST

WRITING DESK

SINGLE WARDROBE



#### **Options**


Bed Headboard Bed Bottom Closure Panel

- TAMPER RESISTANT
- NON-REMOVABLE GLIDES
- TESTED DURABILITY
- HEALTHIER HOSPITALS



#### Wood Colors







Overcrowded facilities and emergency temporary bunking can be a serious problem if you aren't prepared. The Norix® Stack-A-Bunk® solves the problem with a washable and stackable sleep surface.



STACKABLE



BLEACH CLEANABLE



INFECTION CONTROL



BED BUG RESISTANT

#### Statement of Line



**STANDARD** 



X-LARGE



#### Colors





Lagoon \*Standard Only

\*X-Large Only





DuraVision<sup>™</sup> polycarbonate mirrors from Norix<sup>®</sup> are designed specifically for challenging environments. The strength of polycarbonate combined with a solid, full foam backing and a unique steel frame design ensures superior long term durability.



ANTI-LIGATURE



EXTREMELY DURABLE



TAMPER RESISTANT



**GREENGUARD GOLD** 

#### Statement of Line



**FULL DOME** 



HALF DOME



QUARTER DOME



WALL ROUND



WALL RECTANGLE

Frame



Cream



AT NORIX, WE DESIGN INNOVATIVE, ROBUST FURNITURE THAT MEETS THE REAL-WORLD NEED FOR HUMANIZING CHALLENGING ENVIRONMENTS.









Individual attributes vary by product. See specification sheet for details



One Innovation Drive, West Chicago, Illinois 60185
Phone: 630-231-1331 / Toll Free: 800-234-4900 / Fax: 630-231-4343
Printed 2/22 furniture@norix.com ©2022 Norix Group, Inc.